Alameda County Inc5000 High Growth Firms

2014 Update

Produced by:

Marin Economic Consulting

December 16, 2014

Jon Haveman, Principal 415-336-5705 or Jon@MarinEconomicConsulting.com

Contents

Overview of High Growth Firms in Most Recent Year	2
Overall County High Growth Firms: Ranking, Amounts, and Shares	2
High Growth Firm Employment	3
Recent Year High Growth Firms	4
Historical High Growth Firm Patterns - by Industry	5
Historical High Growth Firm Rankings - by Industry	17

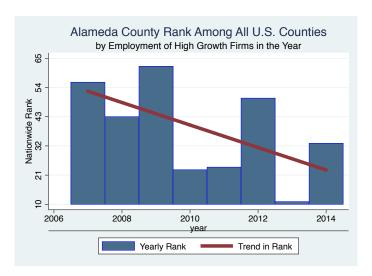
Overview of High Growth Firms in Most Recent Year

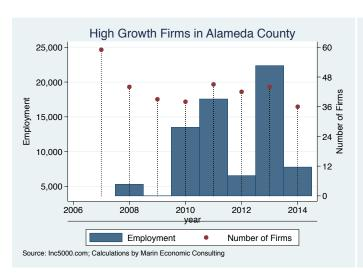
Table: Summary

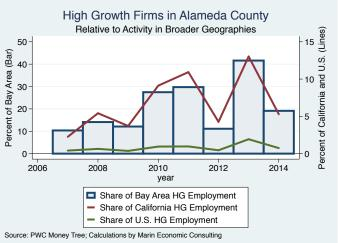
Sector	Share of U.S. HG Emp	Employment	# of Estabs
Human Resources	1.3	2,221	4
Food & Beverage	2.4	1,587	1
IT Services	1.3	1,426	6
Business Products & Services	0.7	862	6
Advertising & Marketing	1.1	312	4
Software	0.7	308	2
Education	4.0	247	1
Environmental Services	4.0	170	1
Energy	0.7	166	1
Manufacturing	0.5	163	2
Computer Hardware	4.4	86	2
Financial Services	0.2	72	1
Media	0.7	63	1
Telecommunications	0.2	60	1
Logistics & Transportation	0.0	12	1
Consumer Products & Services	0.0	11	1
Retail	0.0	9	1
Total	0.7	7,775	36

Source: Inc5000.com; Calculations by Marin Economic Consulting

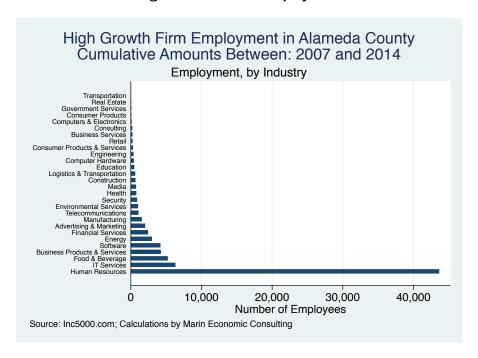
Overall County High Growth Firms: Ranking, Amounts, and Shares







High Growth Firm Employment



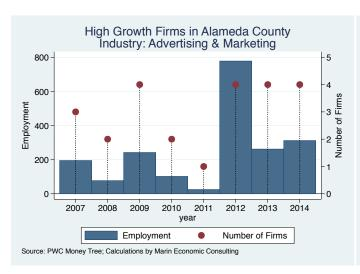
Recent Year High Growth Firms

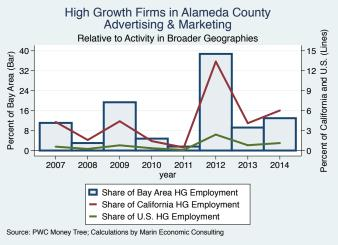
Table: Establishments

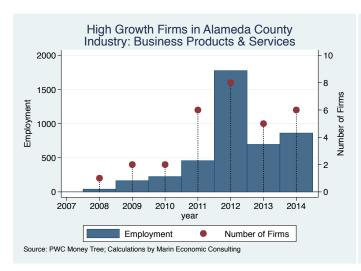
Company Name	City	Industry	Employmen
TriNet	San Leandro	Human Resources	1,783.0
Revolution Foods	Oakland	Food & Beverage	1,587.0
STS International (Pleasanton, CA)	Pleasanton	IT Services	1,000.0
Access Information Management	Livermore	Business Products & Services	522.0
Canvas Infotech	Fremont	Human Resources	371.0
ProctorU	Livermore	Education	247.0
TubeMogul	Emeryville	Advertising & Marketing	229.0
Location Labs	Emeryville	Software	212.0
TechAspect Solutions	Fremont	IT Services	210.0
DayNine Consulting	Pleasanton	Business Products & Services	205.0
Arborwell	Hayward	Environmental Services	170.0
Solar Universe	Livermore	Energy	166.0
Bridgelux	Livermore	Manufacturing	138.0
SmartZip Analytics	Pleasanton	Software	96.0
KBA Docusys	Union City	Business Products & Services	84.0
Central Business Solutions	Newark	IT Services	80.0
Sigmaways	Fremont	IT Services	72.0
EASi	Pleasanton	Financial Services	72.0
Optimum Design Associates	Pleasanton	Computer Hardware	65.0
Mobifusion	Fremont	Media	63.0
Product Support Solutions	Dublin	Telecommunications	60.0
Xantrion	Oakland	IT Services	47.0
Kutir	Newark	Human Resources	45.0
Alpi International	Oakland	Advertising & Marketing	33.0
Lead5 Media	Newark	Advertising & Marketing	33.0
Fathom (Oakland, CA)	Oakland	Manufacturing	25.0
Resource Development Associates	Oakland	Business Products & Services	23.0
HRAnswerLink	Pleasanton	Human Resources	22.0
Reach Technology	Fremont	Computer Hardware	21.0
Triune Infomatics	Fremont	IT Services	17.0
Bhava Communications	Emeryville	Advertising & Marketing	17.0
Media Vision USA	Oakland	Business Products & Services	16.0
FRSTeam	Hayward	Business Products & Services	12.0
US Perishables	Oakland	Logistics & Transportation	12.0
Back to the Roots	Oakland	Consumer Products & Services	11.0
Diablo Flooring	Pleasanton	Retail	9.0

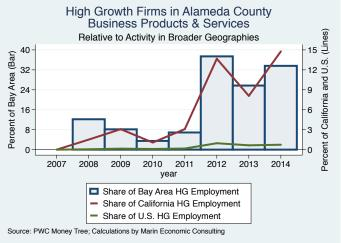
Source: Inc5000.com; Calculations by Marin Economic Consulting

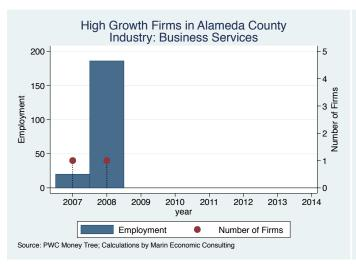
Historical High Growth Firm Patterns - by Industry

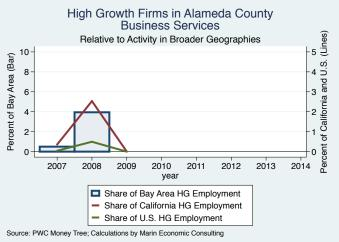


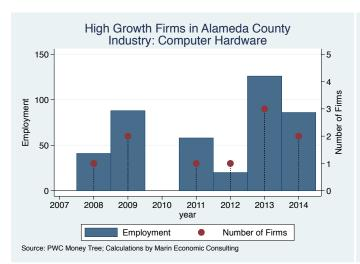


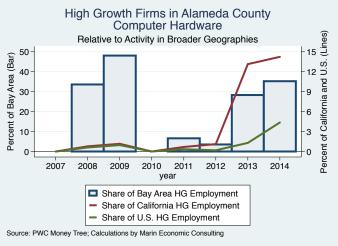


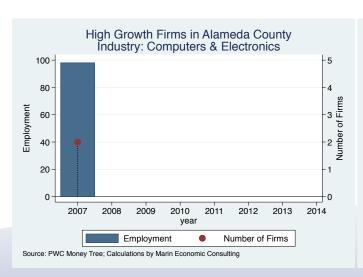


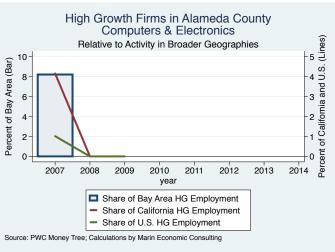


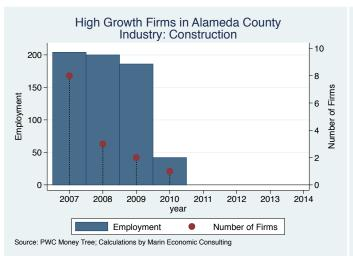


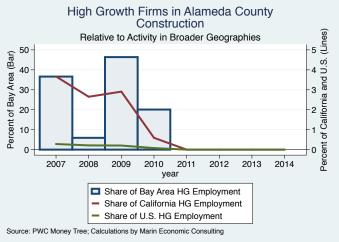


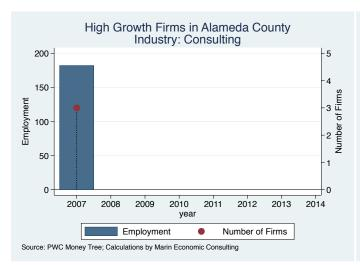


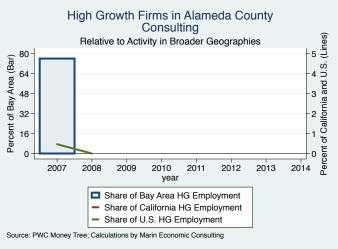


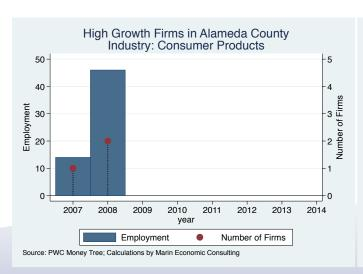


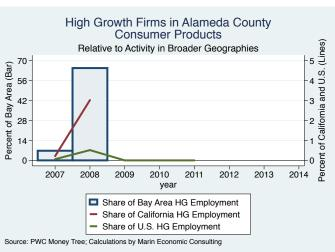


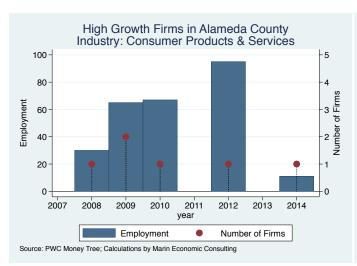


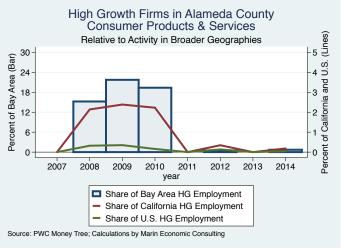


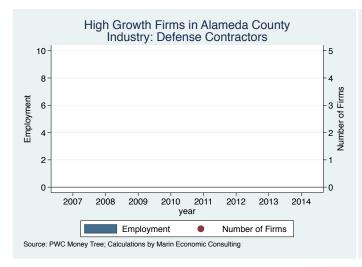


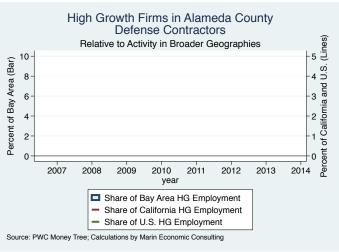


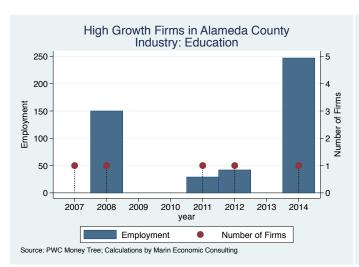


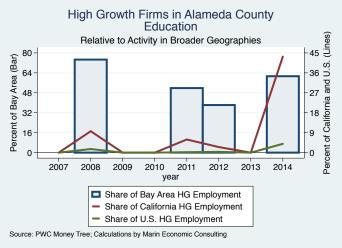


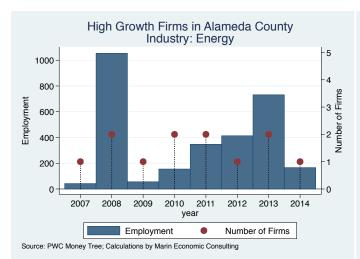


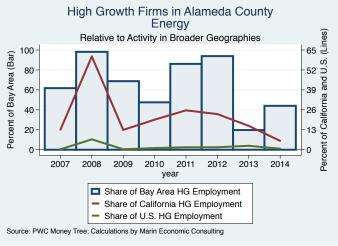


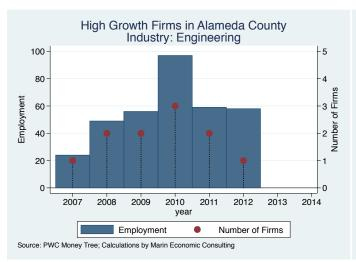


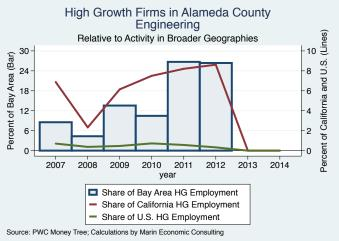


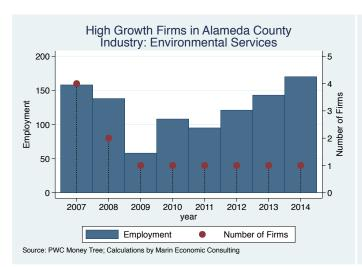


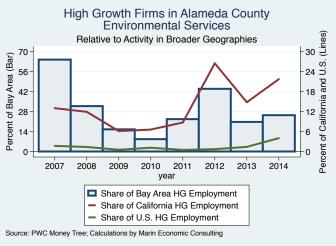


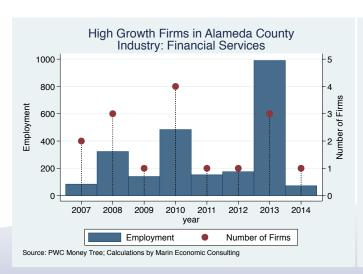


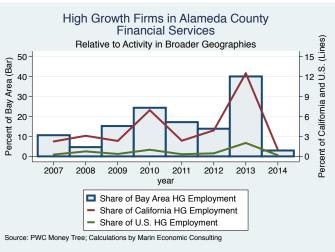


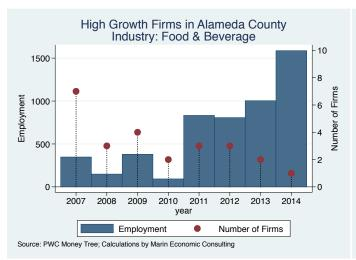


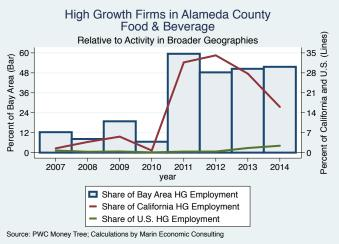


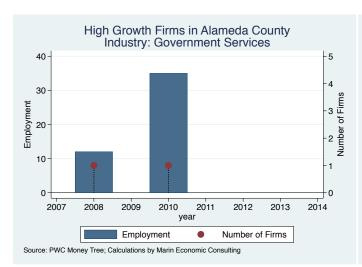


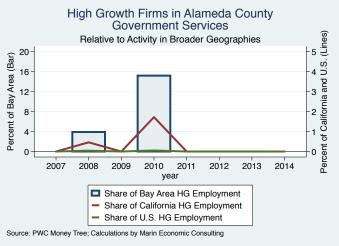


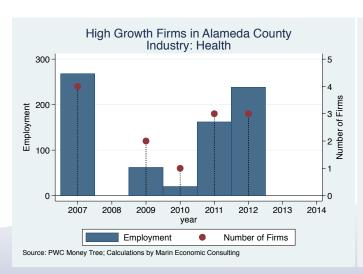


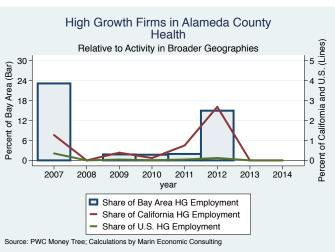


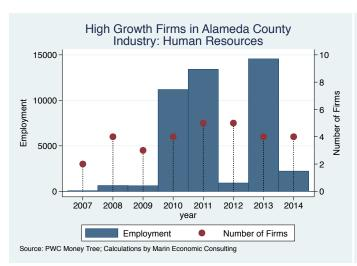


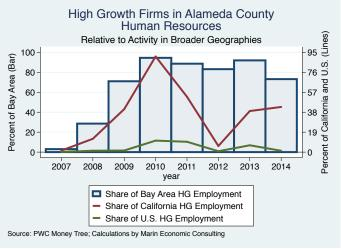


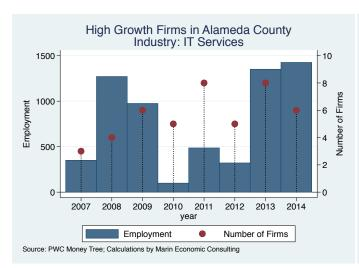


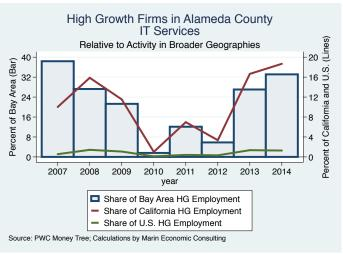


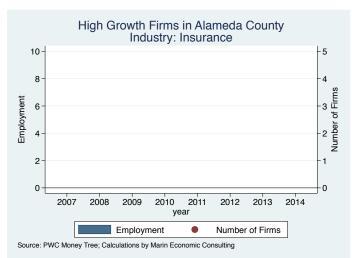


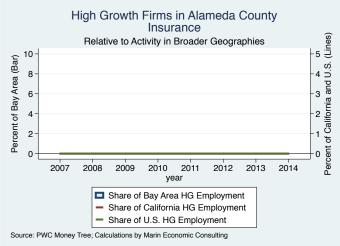


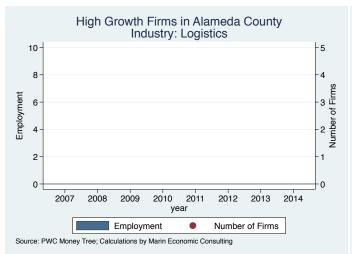


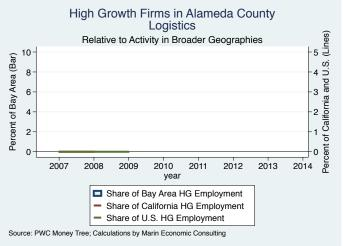


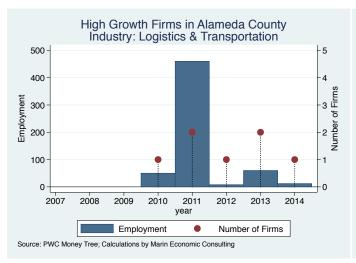


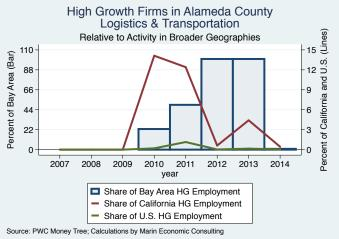


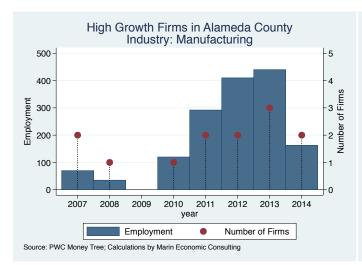


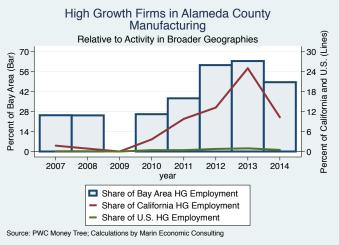


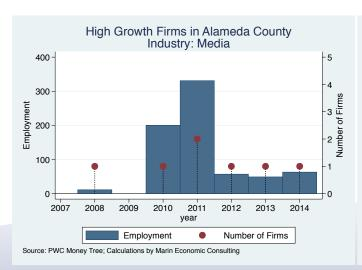


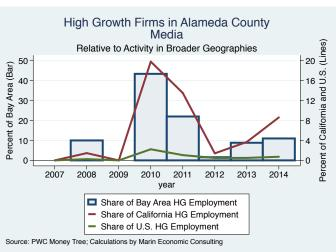


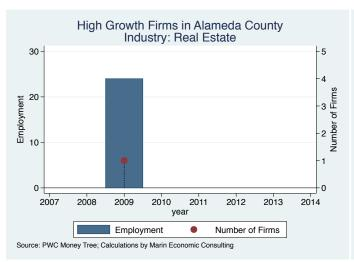


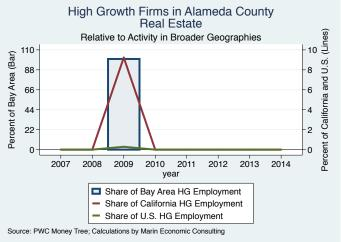




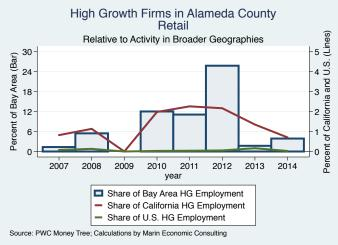


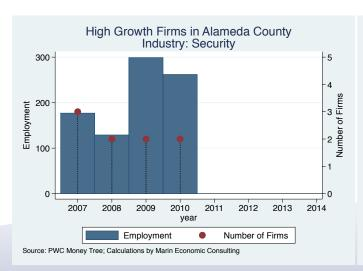


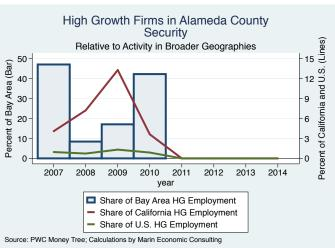


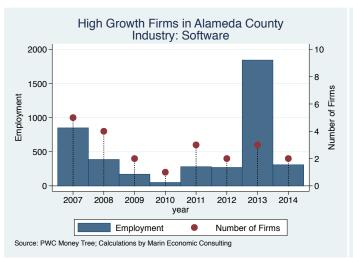


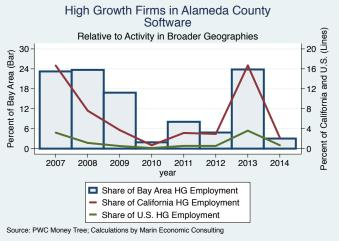


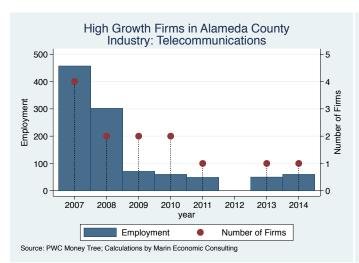


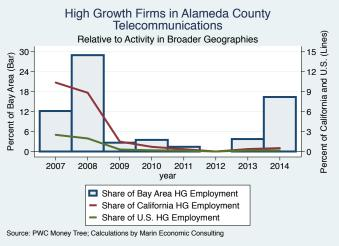


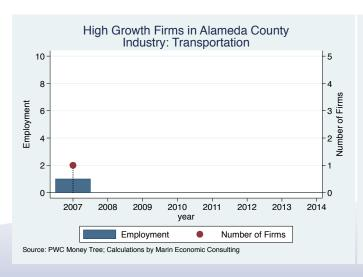


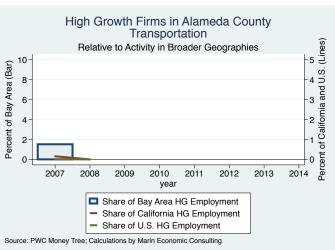


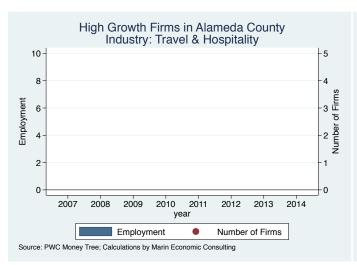


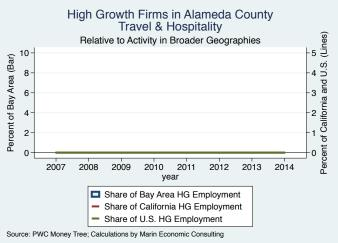












Historical High Growth Firm Rankings - by Industry

