Los Angeles Inc5000 High Growth Firms

2014 Update

Produced by:

Marin Economic Consulting

December 16, 2014

Jon Haveman, Principal 415-336-5705 or Jon@MarinEconomicConsulting.com

Contents

Overview of High Growth Firms in Most Recent Year	2
Overall County High Growth Firms: Ranking, Amounts, and Shares	2
High Growth Firm Employment	3
Recent Year High Growth Firms	4
Historical High Growth Firm Patterns - by Industry	7
Historical High Growth Firm Rankings - by Industry	19

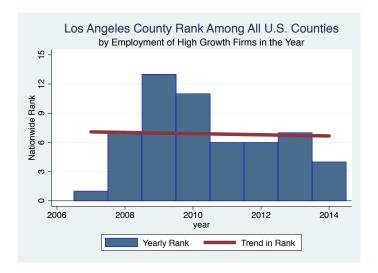
Overview of High Growth Firms in Most Recent Year

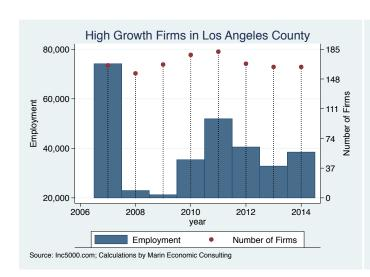
Table: Summary

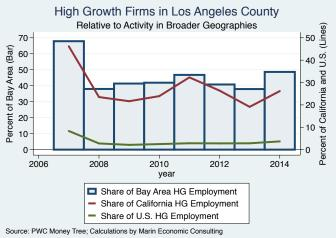
Sector	Share of U.S. HG Emp	Employment	# of Estabs
Telecommunications	26.4	10, 143	4
Food & Beverage	9.2	6,015	6
Security	7.3	3,907	2
Consumer Products & Services	13.1	3,189	17
Financial Services	5.5	2,329	12
Health	2.2	2,025	11
Business Products & Services	1.7	1,926	10
Advertising & Marketing	5.7	1,582	30
Human Resources	0.9	1,506	2
IT Services	1.3	1,503	16
Energy	6.1	1,463	3
Software	1.4	607	7
Retail	1.7	568	10
Logistics & Transportation	1.8	513	4
Real Estate	2.1	418	4
Manufacturing	0.8	275	7
Education	2.2	136	4
Media	1.2	105	5
Computer Hardware	5.2	103	2
Insurance	0.5	59	1
Construction	0.2	47	2
Government Services	0.1	29	1
Engineering	0.2	17	1
Travel & Hospitality	0.1	12	2
Total	3.7	38,477	163

Source: Inc5000.com; Calculations by Marin Economic Consulting

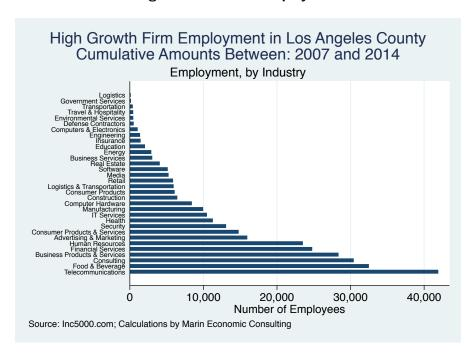
Overall County High Growth Firms: Ranking, Amounts, and Shares







High Growth Firm Employment



Recent Year High Growth Firms

Table: Establishments

Company Name	City	Industry	Employment
VXI Global Solutions	Los Angeles	Telecommunications	10,000.0
Menchie's Frozen Yogurt	Encino	Food & Beverage	5,625.0
Security Industry Specialist	Culver CIty	Security	3,565.0
Sky Zone Indoor Trampoline Park	Los Angeles	Consumer Products & Services	2,200.0
Medical Scribe Systems	El Segundo	Health	1,600.0
Canon Recruiting Group	Santa Clarita	Human Resources	1,500.0
Westlake Financial Services	Los Angeles	Financial Services	1,227.0
Verengo Solar	Torrance	Energy	987.0
Quinn Emanuel	Los Angeles	Business Products & Services	899.0
TaskUs	Santa Monica	Business Products & Services	725.0
Account Control Technology	Woodland Hills	Financial Services	704.0
Nexus	Valencia	IT Services	626.0
American Solar Direct	Los Angeles	Energy	436.0
TrueCar	Santa Monica	Consumer Products & Services	361.0
Ignify	Long Beach	IT Services	355.0
Teles Properties	Beverly Hills	Real Estate	350.0
DTT	Los Angeles	Security	342.0
Fuhu	El Segundo	Consumer Products & Services	227.0
BlackLine Systems	Los Angeles	Software	195.0
Quest Nutrition	El Segundo	Food & Beverage	191.0
Source Logistics	Montebello	Logistics & Transportation	185.0
Linktech Worldwide	Beverly Hills	Advertising & Marketing	174.0
CaseStack	Santa Monica	Logistics & Transportation	167.0
Kriser's	Santa Monica	Retail	150.0
Velocify	El Segundo	Software	138.0
Vantage Media Marketplaces	El Segundo	Advertising & Marketing	138.0
Scorpion Design	Valencia	Advertising & Marketing	136.0
White Arrow	Commerce	Logistics & Transportation	135.0
Royal Truck Body	Paramount	Manufacturing	130.0
Royal Business Bank	Los Angeles	Financial Services	124.0
CPO Commerce	Pasadena	Retail	110.0
Prodege	El Segundo	Advertising & Marketing	110.0
Walton Isaacson	Culver City	Advertising & Marketing	107.0
Babyhaven.com	Santa Fe Springs	Retail	105.0
A-Fordable Billing Solution	Pasadena	Health	102.0
Neogov	El Segundo	Software	102.0
Omelet	Culver City	Advertising & Marketing	100.0
GST	Cerritos	Computer Hardware	95.0
SADA Systems	North Hollywood	IT Services	91.0
Chrome River Technologies	Los Angeles	Software	90.0
180Fusion	Los Angeles	Advertising & Marketing	90.0
Allied Wallet	West Hollywood	Financial Services	90.0
Purium Health Products	Long Beach		
Freshlunches	Northridge	Food & Beverage	90.0
	0	Food & Beverage	89.0
Phone Power	Winnetka	Telecommunications	87.0
Cal Net Technology Group	Chatsworth	IT Services	86.0
Abbyson Living	Calabasas	Consumer Products & Services	78.0
Isotech Pest Management	Irwindale	Business Products & Services	78.0
AdColony	Los Angeles	Advertising & Marketing	73.0
24Hr HomeCare	El Segundo	Health	71.0
TNH Advanced Specialty Pharmacy	Van Nuys	Health	70.0
Zambezi	Venice	Advertising & Marketing	66.0
ExakTime	Calabasas	Business Products & Services	63.0
EcoSense Lighting	Los Angeles	Manufacturing	59.0
TVGla	Los Angeles	Advertising & Marketing	59.0

Source: Inc5000.com; Calculations by Marin Economic Consulting

Table: Establishments - continued

Company Name	City	Sector	Amount (Mil. S
Knight Insurance Group	Los Angeles	Insurance	59.0
Landmark Network	North Hollywood	Real Estate	55.0
Clean Energy Experts	Manhattan Beach	Advertising & Marketing	53.0
Kelton	Culver City	Advertising & Marketing	50.0
Via Trading	Lynwood	Business Products & Services	50.0
Jax and Bones	Baldwin Park	Consumer Products & Services	49.0
Net2EZ	El Segundo	IT Services	49.0
School Tech Supply	Westlake Village	Education	49.0
Wound Care Advantage	Sierra Madre	Health	48.0
Dynamic Systems	El Segundo	IT Services	48.0
CNS	Burbank	IT Services	48.0
ScanDigital	Torrance	Consumer Products & Services	48.0
Andrew Christian	Glendale	Retail	46.0
USAePay	Glendale	Financial Services	45.0
BH Cosmetics	Burbank	Retail	45.0
Ruby Makeup Academy	Temple City	Education	45.0
Giant Partners	Westlake Village	Advertising & Marketing	40.0
BLUE Microphones	Westlake Village	Consumer Products & Services	40.0
Insyght Interactive	Los Angeles	Health	40.0
ReGreen	Los Angeles	Energy	40.0
ISBX	Los Angeles	Software	39.0
RateSpecial Interactive	Pasadena	Advertising & Marketing	39.0
I.T. Source	Los Angeles	IT Services	38.0
LiveLife Fashions	Los Angeles	Consumer Products & Services	38.0
AdSupply	Culver City	Advertising & Marketing	37.0
Tongal	Santa Monica	Advertising & Marketing Advertising & Marketing	36.0
Noribachi	Hawthorne	Manufacturing	36.0
		Advertising & Marketing	35.0
ZehnerGroup Growthink	Los Angeles	Financial Services	35.0
The Doctor's Choice	Los Angeles		
	Los Angeles	Health	35.0
Sensis GreenGeeks	Los Angeles	Advertising & Marketing	35.0
	Agoura Hills	IT Services	35.0
BeCore	Los Angeles	Advertising & Marketing	35.0
The Asylum	Burbank	Media	33.0
TYT Network	Culver City	Media	32.0
I Color Printing and Mailing	Los Angeles	Business Products & Services	31.0
Profuse Solutions	Walnut	IT Services	30.0
ImportLA	Baldwin Park	Business Products & Services	30.0
OneHope	El Segundo	Consumer Products & Services	30.0
Abacus Wealth Partners	Santa Monica	Financial Services	30.0
IMPRES Technology Solutions	Santa Fe Springs	Government Services	29.0
Sandler Partners	Hermosa Beach	Telecommunications	29.0
Instant InfoSystems	Torrance	IT Services	28.0
Dial800	Los Angeles	Advertising & Marketing	27.0
Network Solutions Provider	Long Beach	Telecommunications	27.0
Modern Everyday	Alhambra	Retail	27.0
Konnect Public Relations	Los Angeles	Advertising & Marketing	26.0
California Midwest Xpress	Torrance	Logistics & Transportation	26.0
FastPay	Beverly Hills	Financial Services	26.0
NAPA Center	Hawthorne	Health	25.0
Wren	Los Angeles	Retail	25.0
Solid Commerce	Marina Del Rey	Software	24.0
AMG and Associates	Santa Clarita	Construction	24.0
ShoeZoo.com	Paramount	Retail	24.0
DZ Solutions Enterprises	Los Angeles	IT Services	24.0
Inkovation	Santa Fe Springs	Business Products & Services	24.0
Westrax Machinery	Rancho Dominguez	Construction	23.0
Puzzled	Chatsworth	Consumer Products & Services	23.0
ArborBridge Group	Santa Monica	Education	22.0
Image Locations	Beverly Hills	Media	22.0

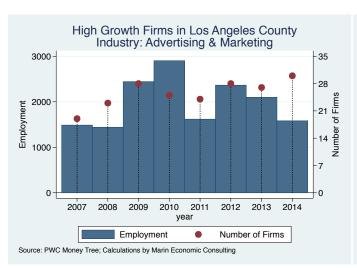
Source: Inc5000.com; Calculations by Marin Economic Consulting

Table: Establishments - continued

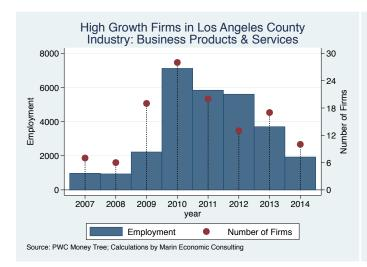
Company Name	City	Sector	Amount (Mil. S
Knight Insurance Group	Los Angeles	Insurance	59.0
Landmark Network	North Hollywood	Real Estate	55.0
Clean Energy Experts	Manhattan Beach	Advertising & Marketing	53.0
Kelton	Culver City	Advertising & Marketing	50.0
Via Trading	Lynwood	Business Products & Services	50.0
Jax and Bones	Baldwin Park	Consumer Products & Services	49.0
Net2EZ	El Segundo	IT Services	49.0
School Tech Supply	Westlake Village	Education	49.0
Wound Care Advantage	Sierra Madre	Health	48.0
Dynamic Systems	El Segundo	IT Services	48.0
CNS	Burbank	IT Services	48.0
ScanDigital	Torrance	Consumer Products & Services	48.0
Andrew Christian	Glendale	Retail	46.0
USAePay	Glendale	Financial Services	45.0
BH Cosmetics	Burbank	Retail	45.0
Ruby Makeup Academy	Temple City	Education	45.0
Giant Partners	Westlake Village	Advertising & Marketing	40.0
BLUE Microphones	Westlake Village	Consumer Products & Services	40.0
Insyght Interactive	Los Angeles	Health	40.0
ReGreen	Los Angeles	Energy	40.0
ISBX	Los Angeles	Software	39.0
RateSpecial Interactive	Pasadena	Advertising & Marketing	39.0
I.T. Source	Los Angeles	IT Services	38.0
LiveLife Fashions	Los Angeles	Consumer Products & Services	38.0
AdSupply	Culver City	Advertising & Marketing	37.0
Tongal	Santa Monica	Advertising & Marketing Advertising & Marketing	36.0
Noribachi	Hawthorne	Manufacturing	36.0
		Advertising & Marketing	35.0
ZehnerGroup Growthink	Los Angeles	Financial Services	35.0
The Doctor's Choice	Los Angeles		
	Los Angeles	Health	35.0
Sensis GreenGeeks	Los Angeles	Advertising & Marketing	35.0
	Agoura Hills	IT Services	35.0
BeCore	Los Angeles	Advertising & Marketing	35.0
The Asylum	Burbank	Media	33.0
TYT Network	Culver City	Media	32.0
I Color Printing and Mailing	Los Angeles	Business Products & Services	31.0
Profuse Solutions	Walnut	IT Services	30.0
ImportLA	Baldwin Park	Business Products & Services	30.0
OneHope	El Segundo	Consumer Products & Services	30.0
Abacus Wealth Partners	Santa Monica	Financial Services	30.0
IMPRES Technology Solutions	Santa Fe Springs	Government Services	29.0
Sandler Partners	Hermosa Beach	Telecommunications	29.0
Instant InfoSystems	Torrance	IT Services	28.0
Dial800	Los Angeles	Advertising & Marketing	27.0
Network Solutions Provider	Long Beach	Telecommunications	27.0
Modern Everyday	Alhambra	Retail	27.0
Konnect Public Relations	Los Angeles	Advertising & Marketing	26.0
California Midwest Xpress	Torrance	Logistics & Transportation	26.0
FastPay	Beverly Hills	Financial Services	26.0
NAPA Center	Hawthorne	Health	25.0
Wren	Los Angeles	Retail	25.0
Solid Commerce	Marina Del Rey	Software	24.0
AMG and Associates	Santa Clarita	Construction	24.0
ShoeZoo.com	Paramount	Retail	24.0
DZ Solutions Enterprises	Los Angeles	IT Services	24.0
Inkovation	Santa Fe Springs	Business Products & Services	24.0
Westrax Machinery	Rancho Dominguez	Construction	23.0
Puzzled	Chatsworth	Consumer Products & Services	23.0
ArborBridge Group	Santa Monica	Education	22.0
Image Locations	Beverly Hills	Media	22.0

Source: Inc5000.com; Calculations by Marin Economic Consulting

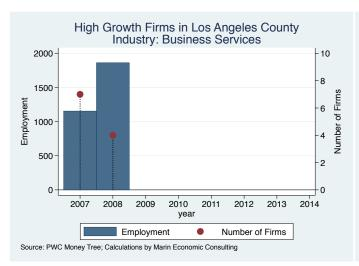
Historical High Growth Firm Patterns - by Industry



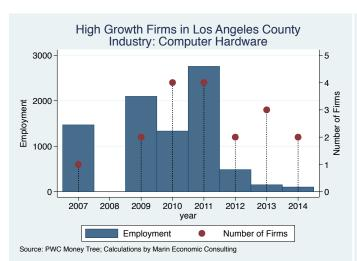




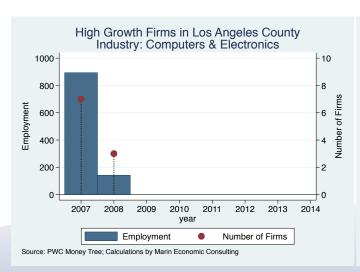




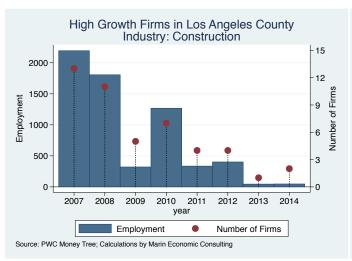




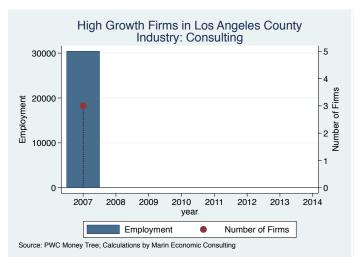


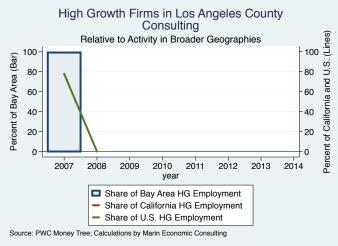


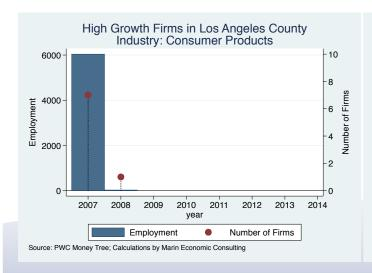


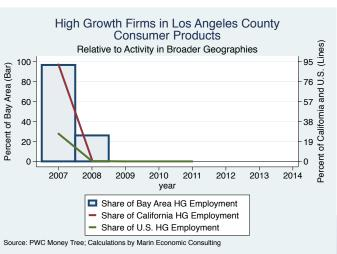


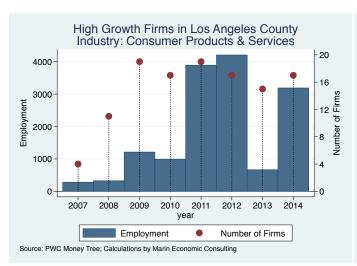


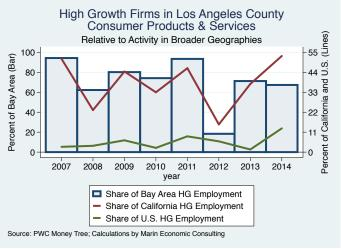


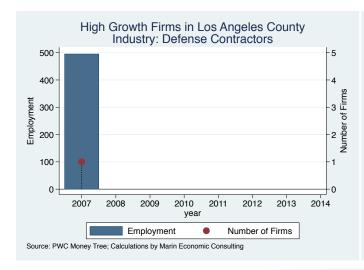




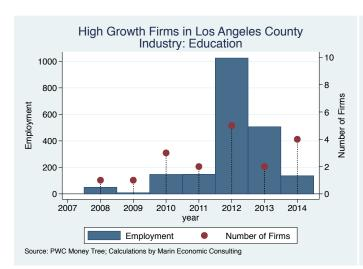


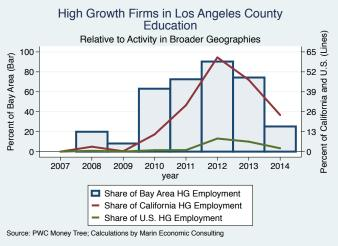


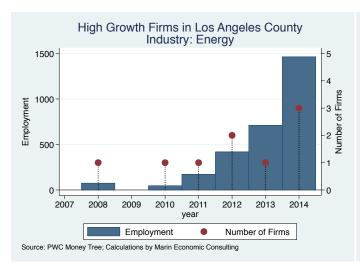




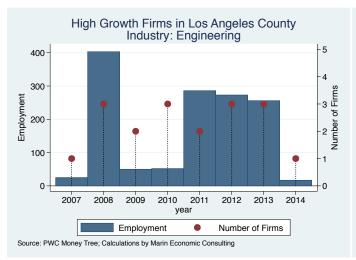


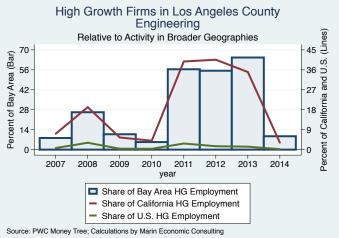


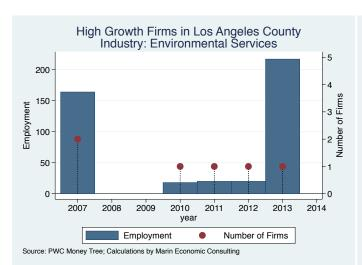




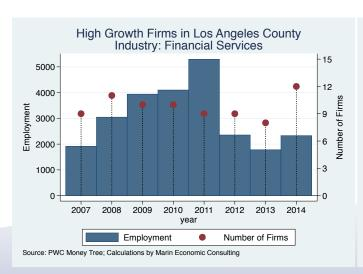




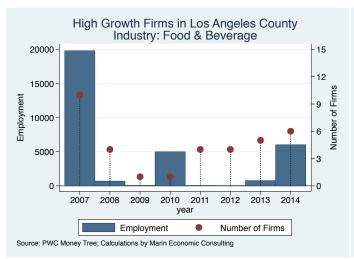


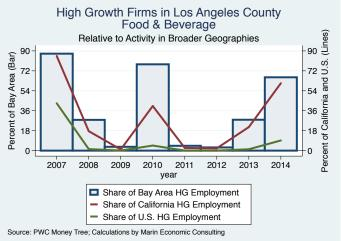


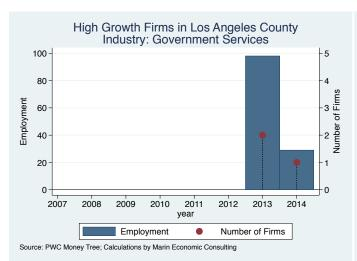


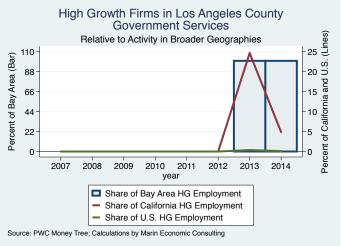


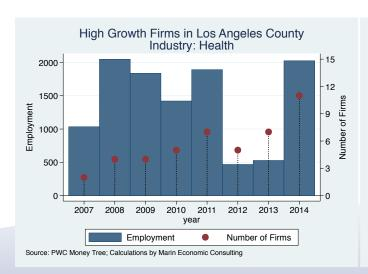


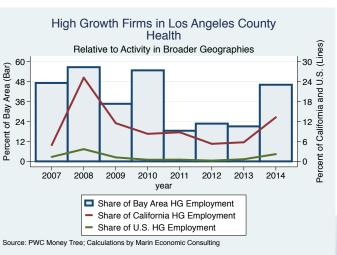


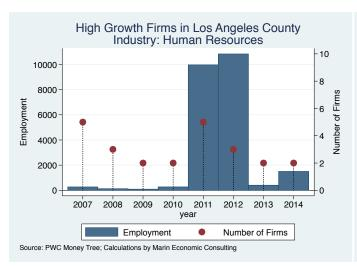


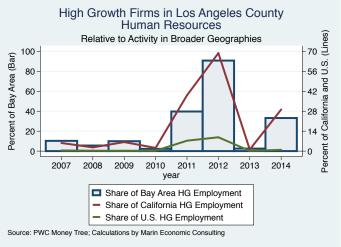


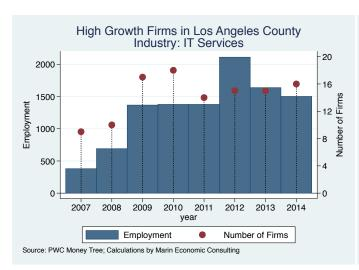




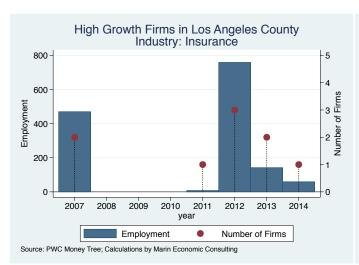




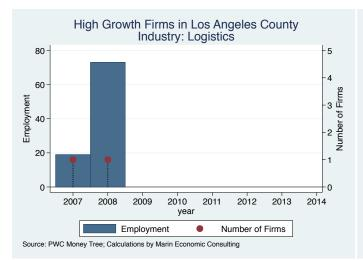


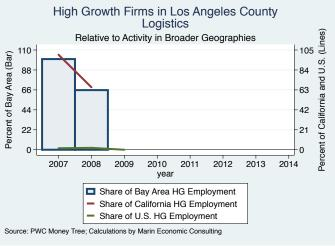


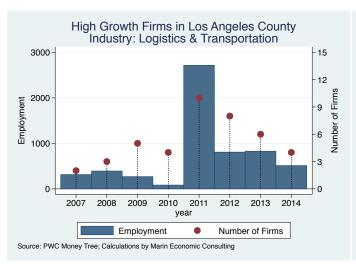




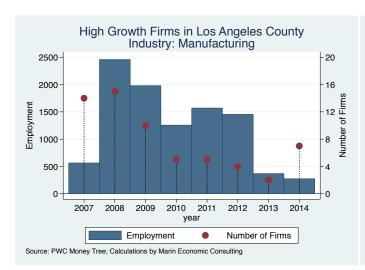




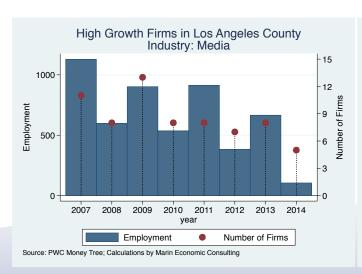




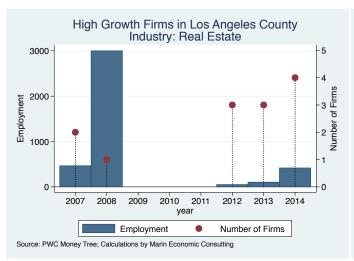




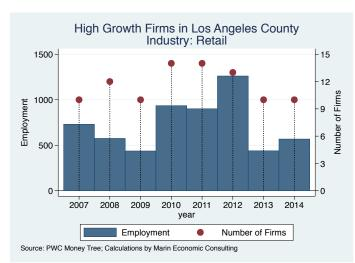


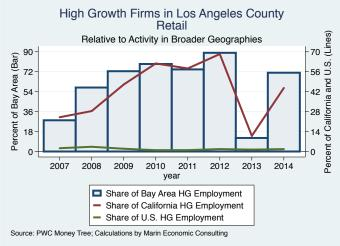


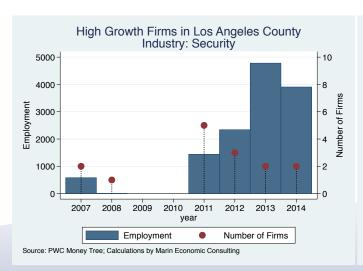


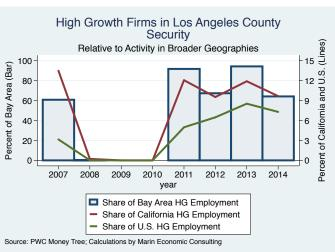


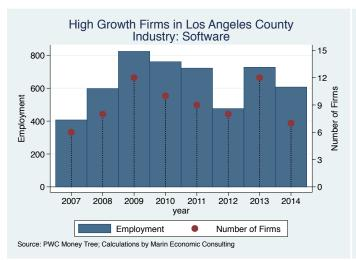




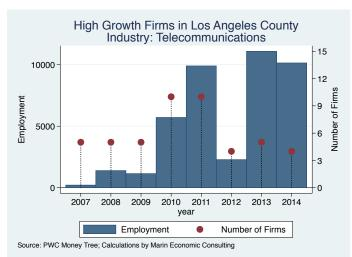


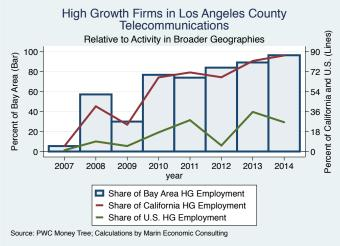


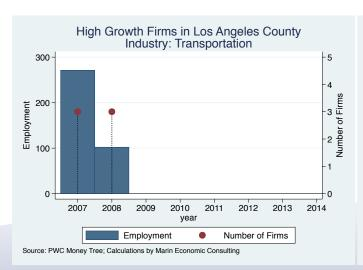


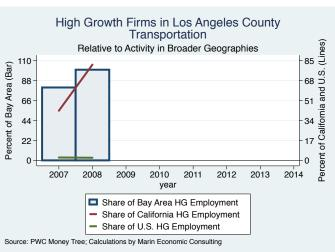


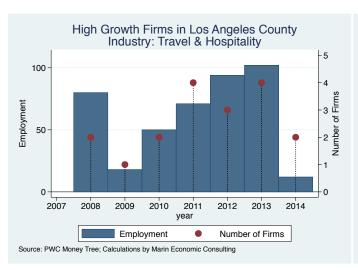


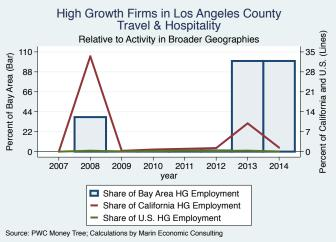












Historical High Growth Firm Rankings - by Industry





