Santa Clara Inc5000 High Growth Firms

2014 Update

Produced by:

Marin Economic Consulting

December 16, 2014

Jon Haveman, Principal 415-336-5705 or Jon@MarinEconomicConsulting.com

Contents

Overview of High Growth Firms in Most Recent Year	2
Overall County High Growth Firms: Ranking, Amounts, and Shares	2
High Growth Firm Employment	3
Recent Year High Growth Firms	4
Historical High Growth Firm Patterns - by Industry	5
Historical High Growth Firm Rankings - by Industry	17

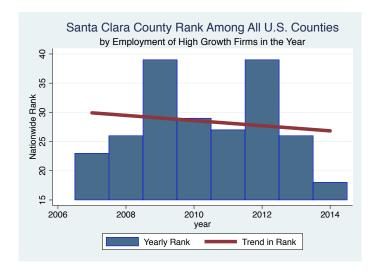
Overview of High Growth Firms in Most Recent Year

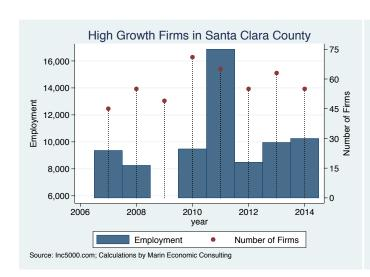
Table: Summary

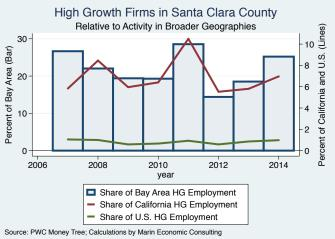
Sector	Share of U.S. HG Emp	Employment	# of Estabs
Software	8.1	3,616	12
IT Services	2.0	2,254	12
Health	1.6	1,448	5
Consumer Products & Services	1.9	469	1
Human Resources	0.3	445	2
Business Products & Services	0.3	334	3
Advertising & Marketing	1.2	323	5
Financial Services	0.7	312	3
Construction	1.3	300	1
Environmental Services	4.8	201	1
Computer Hardware	8.0	158	2
Manufacturing	0.5	154	1
Security	0.2	115	2
Energy	0.2	41	1
Food & Beverage	0.0	31	1
Media	0.3	23	1
Retail	0.0	15	1
Engineering	0.1	10	1
Total	1.0	10,249	55

Source: Inc5000.com; Calculations by Marin Economic Consulting

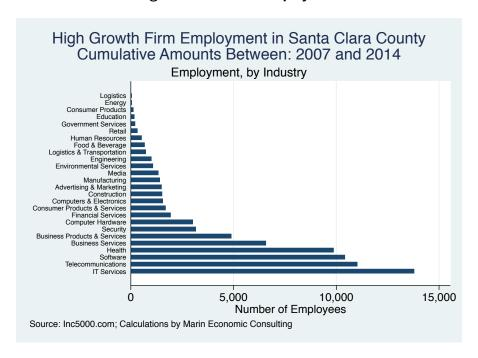
Overall County High Growth Firms: Ranking, Amounts, and Shares







High Growth Firm Employment



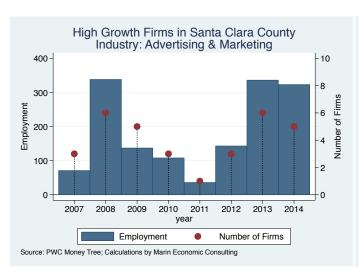
Recent Year High Growth Firms

Table: Establishments

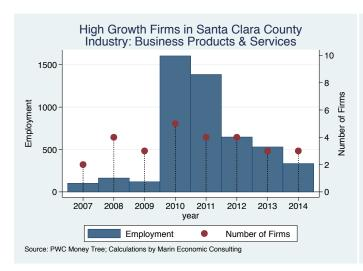
Company Name	City	Industry	Employmen
Home Care Assistance	Palo Alto	Health	1,218.0
Arista Networks	Santa Clara	Software	850.0
Bodhtree Solutions	Santa Clara	IT Services	850.0
Good Technology	Sunnyvale	Software	838.0
Aerohive Networks	Sunnyvale	Software	520.0
Coupons.com	Mountain View	Consumer Products & Services	469.0
Intermedia (Mountain View, CA)	Mountain View	IT Services	375.0
Centrify	Santa Clara	Software	365.0
netPolarity	Campbell	Human Resources	350.0
Akraya	Sunnyvale	IT Services	332.0
Retail Solutions	Mountain View	Software	310.0
CH Reynolds	San Jose	Construction	300.0
Valin	San Jose	Business Products & Services	266.0
Netronome	Santa Clara	Software	220.0
SOAProjects	Mountain View	Financial Services	210.0
Advanced Chemical Transport	Sunnyvale	Environmental Services	201.0
Multicoreware	Sunnyvale	Software	200.0
Jade Global	San Jose	IT Services	180.0
Simplion Technologies	Milpitas	IT Services	180.0
TechShop	San Jose	Manufacturing	154.0
Bizmatics	San Jose	Health	150.0
ClickAway	Campbell	Computer Hardware	110.0
•	Cupertino	Advertising & Marketing	107.0
Ensighten	Santa Clara	IT Services	107.0
Droisys		Human Resources	
Palo Alto Staffing	Palo Alto		95.0
nfoStretch	Santa Clara	Software	89.0
Milestone Internet Marketing	Santa Clara	Advertising & Marketing	89.0
RetailNext	San Jose	Software	87.0
AnchorFree	Mountain View	Security	75.0
Early Growth Financial Services	San Jose	Financial Services	70.0
Duda	Palo Alto	Software	68.0
Superfish	Palo Alto	Software	62.0
InfoObjects	Santa Clara	IT Services	55.0
BBI Technologies	Santa Clara	IT Services	53.0
Ace Metrix	Mountain View	Advertising & Marketing	50.0
BrightSign	Los Gatos	Computer Hardware	48.0
Alpha Net Consulting	Santa Clara	IT Services	47.0
Richter10.2 Media Group	San Jose	Advertising & Marketing	45.0
NorCal CrossFit	San Jose	Health	45.0
Clean Solar	San Jose	Energy	41.0
Demand Solutions Group	Campbell	IT Services	40.0
Terapeak	Palo Alto	Business Products & Services	40.0
Untangle	Sunnyvale	Security	40.0
USWired	San Jose	IT Services	38.0
Stage 4 Solutions	Saratoga	Advertising & Marketing	32.0
ACFN Franchised	San Jose	Financial Services	32.0
Mayerick Brands	Mountain View	Food & Beverage	31.0
LegalForce RAPC Worldwide	Mountain View	Business Products & Services	28.0
DrChrono		Health	
	Mountain View		24.0
Smashwords	Los Gatos	Media	23.0
Historical Emporium	San Jose	Retail	15.0
Rocktape	Los Gatos	Health	11.0
Salas O'Brien Engineering	San Jose	Engineering	10.0
B.I.Minds	Milpitas	Software	7.0
Servlinx	Santa Clara	IT Services	2.0

Source: Inc5000.com; Calculations by Marin Economic Consulting

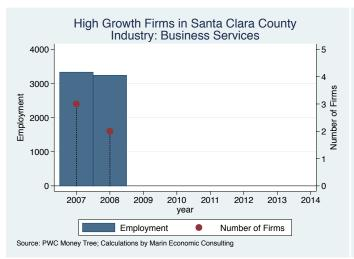
Historical High Growth Firm Patterns - by Industry

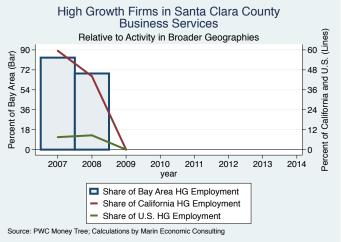


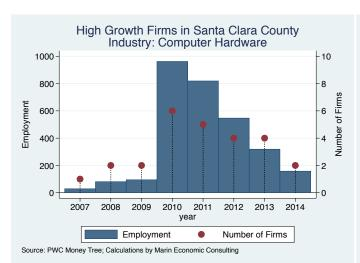




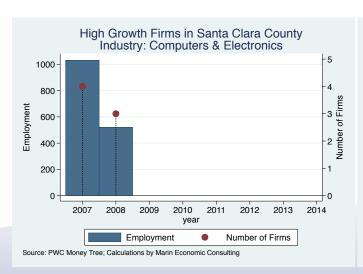


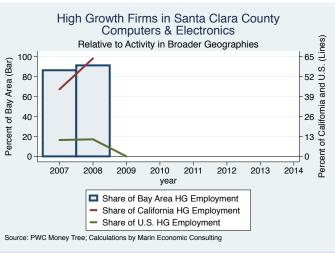


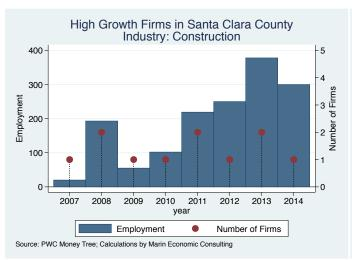




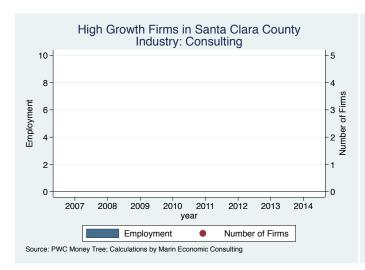




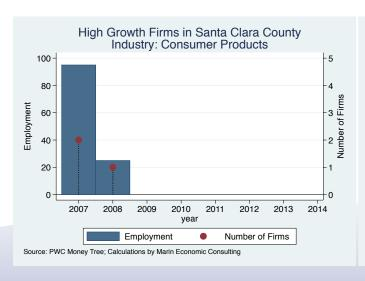


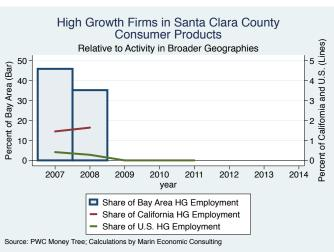


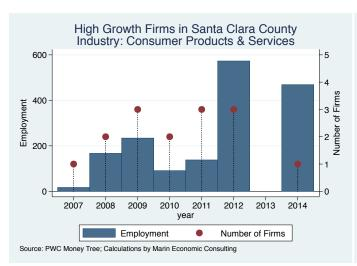


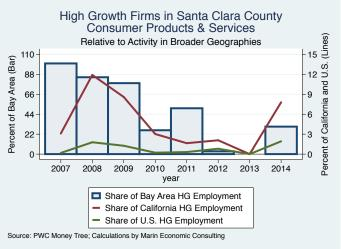


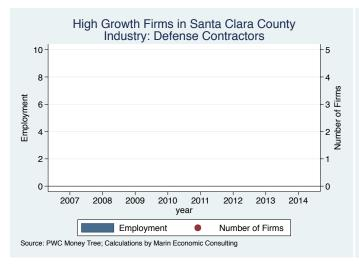




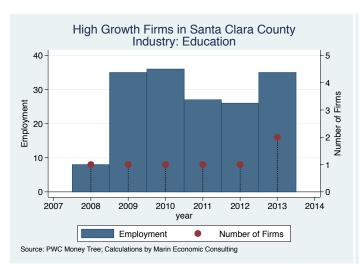


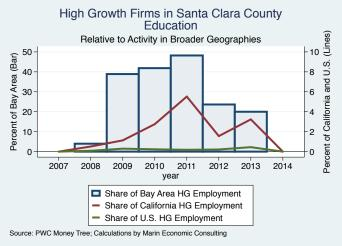


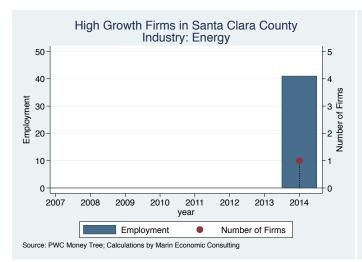


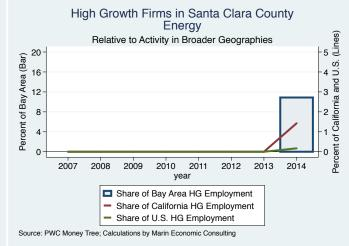


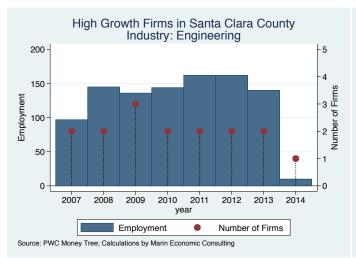


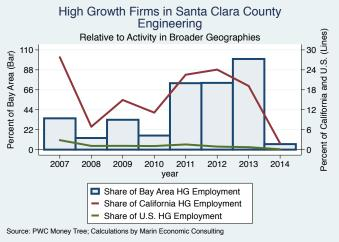


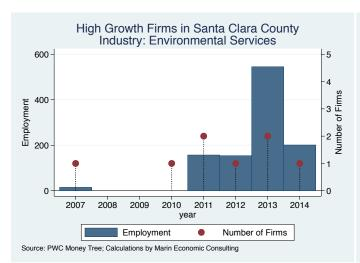




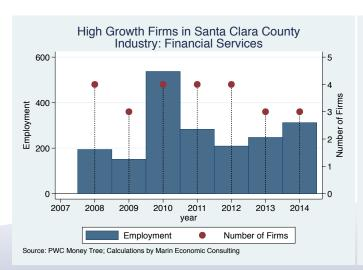


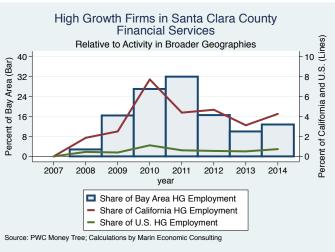


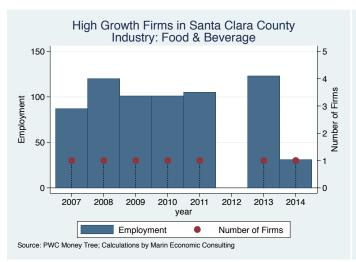


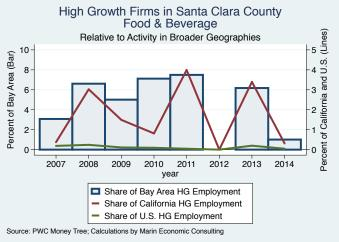


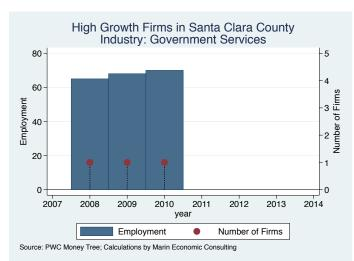


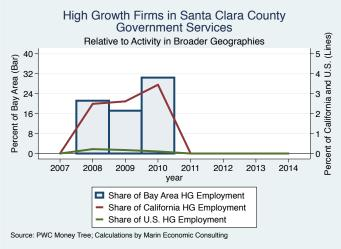


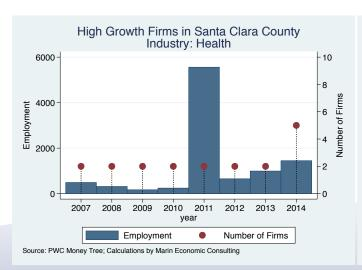


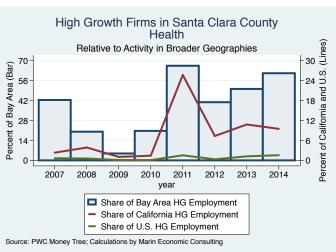


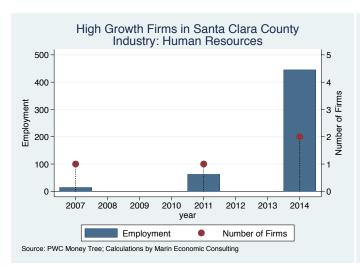


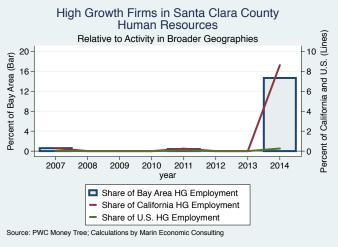


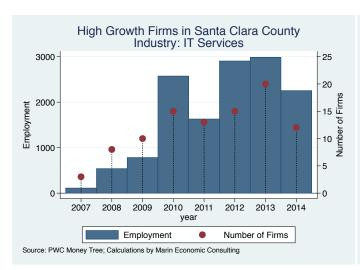


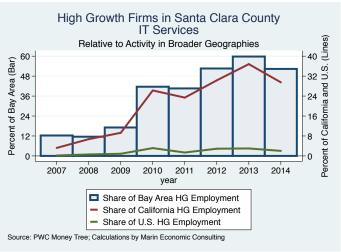


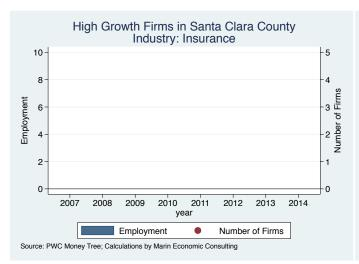


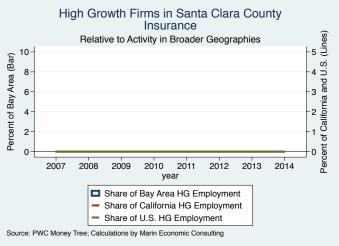


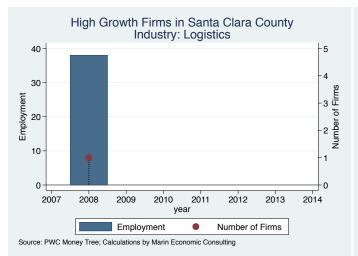


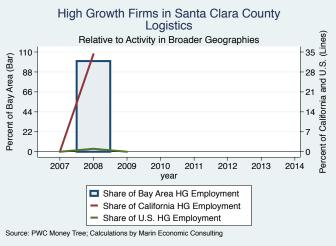


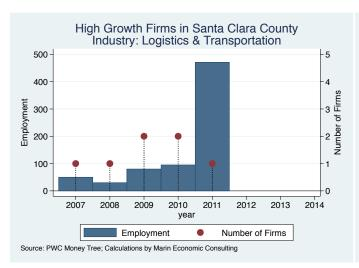




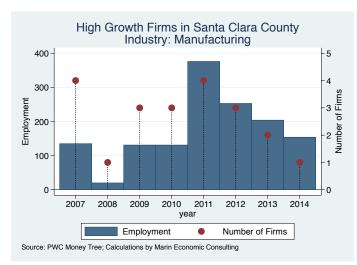


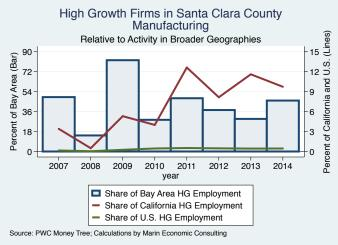


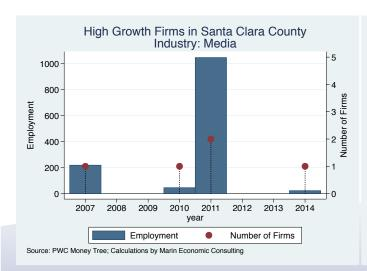


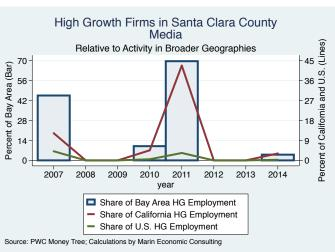


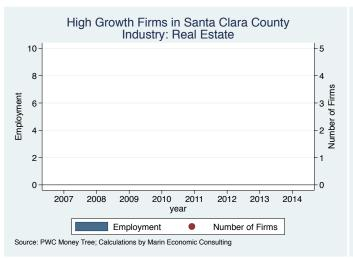


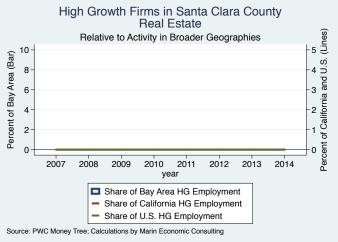


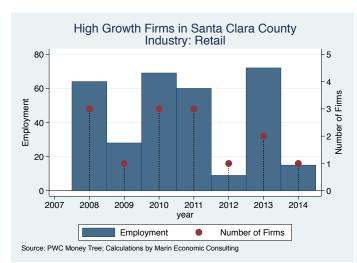


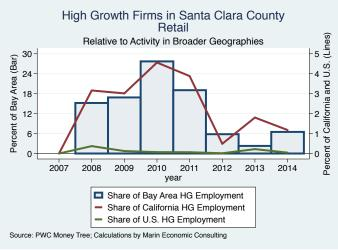


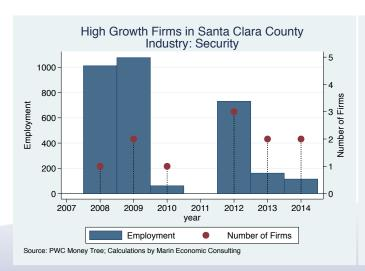


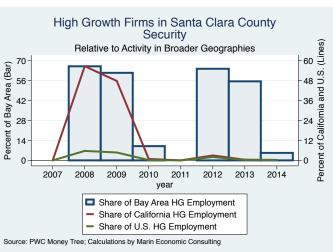


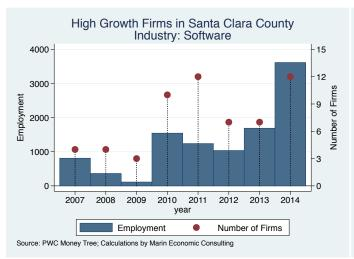


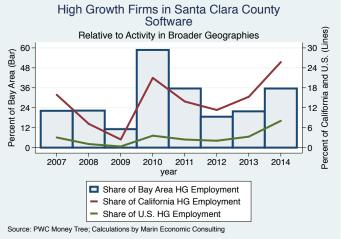


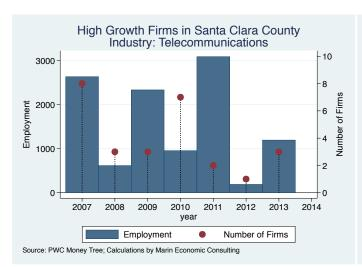


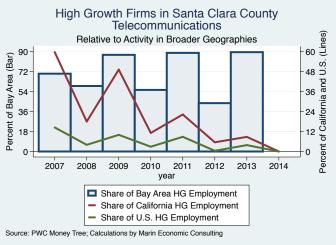


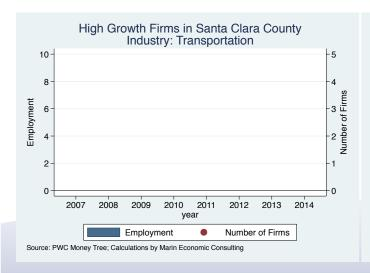




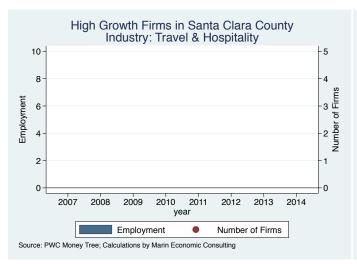














Historical High Growth Firm Rankings - by Industry

