East Bay Inc5000 High Growth Firms

2014 Update

Produced by:

Marin Economic Consulting

December 16, 2014

Jon Haveman, Principal 415-336-5705 or Jon@MarinEconomicConsulting.com

Contents

Overview of High Growth Firms in Most Recent Year	_
Overall MD High Growth Firms: Ranking, Amounts, and Shares	2
High Growth Firm Employment	3
Recent Year High Growth Firms	4
Historical High Growth Firm Patterns - by Industry	5
Historical High Growth Firm Rankings - by Industry	17

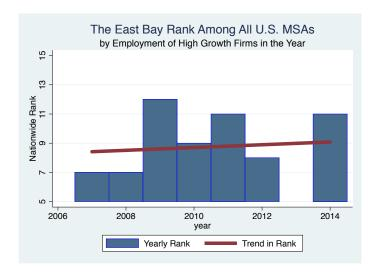
Overview of High Growth Firms in Most Recent Year

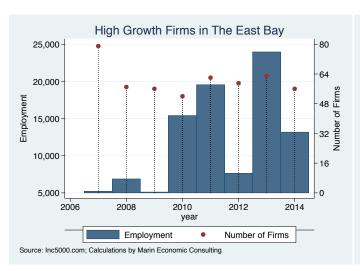
Table: Summary

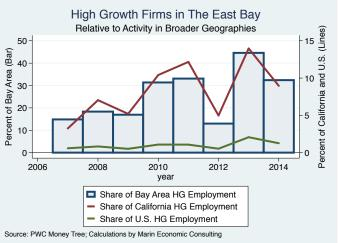
Sector	Share of U.S. HG Emp	Employment	# of Estabs
Human Resources	1.3	2,221	4
Security	3.7	2,000	1
Food & Beverage	2.8	1,863	4
IT Services	1.5	1,707	10
Logistics & Transportation	4.8	1,399	2
Business Products & Services	0.8	901	7
Software	1.9	841	3
Environmental Services	11.0	466	2
Advertising & Marketing	1.6	440	7
Education	4.8	295	3
Energy	1.2	276	2
Financial Services	0.6	237	2
Manufacturing	0.5	163	2
Engineering	1.7	135	1
Computer Hardware	4.4	86	2
Media	0.7	63	1
Telecommunications	0.2	60	1
Consumer Products & Services	0.0	11	1
Retail	0.0	9	1
Total	1.3	13,173	56

Source: Inc5000.com; Calculations by Marin Economic Consulting

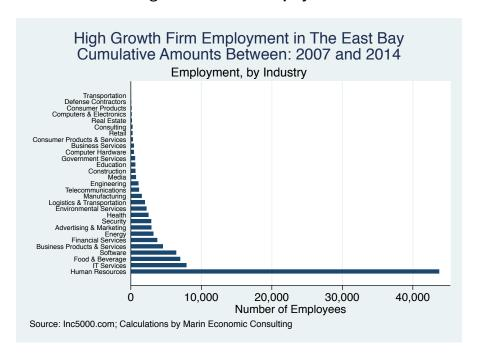
Overall MD High Growth Firms: Ranking, Amounts, and Shares







High Growth Firm Employment



Recent Year High Growth Firms

Table: Establishments

Company Name	City	Industry	Employme
Admiral Security Services	Concord	Security	2,000.0
ΓriNet	San Leandro	Human Resources	1,783.0
Revolution Foods	Oakland	Food & Beverage	1,587.0
Amerit Fleet Solutions	Walnut Creek	Logistics & Transportation	1,387.0
STS International (Pleasanton, CA)	Pleasanton	IT Services	1,000.0
Five9	San Ramon	Software	533.0
Access Information Management	Livermore	Business Products & Services	522.0
Canvas Infotech	Fremont	Human Resources	371.0
Zero Waste Solutions	Concord	Environmental Services	296.0
ProctorU	Livermore	Education	247.0
ГubeMogul	Emeryville	Advertising & Marketing	229.0
Location Labs	Emeryville	Software	212.0
TechAspect Solutions	Fremont	IT Services	210.0
DayNine Consulting	Pleasanton	Business Products & Services	205.0
Choicelunch	San Ramon	Food & Beverage	182.0
Arborwell	Hayward	Environmental Services	170.0
Solar Universe	Livermore	Energy	166.0
YapStone	Walnut Creek	Financial Services	165.0
Bridgelux	Livermore	Manufacturing	138.0
Alta Vista Solutions	Richmond	Engineering	135.0
Rodda Electric	Brentwood	Energy	110.0
Entisys Solutions	Concord	IT Services	102.0
SmartZip Analytics	Pleasanton	Software	96.0
nVision Communications	Walnut Creek	Advertising & Marketing	94.0
Nutiva	Richmond	Food & Beverage	86.0
KBA Docusys	Union City	Business Products & Services	84.0
Central Business Solutions	Newark	IT Services	80.0
EASi	Pleasanton	Financial Services	72.0
Sigmaways	Fremont	IT Services	72.0
Optimum Design Associates	Pleasanton	Computer Hardware	65.0
Six Dimensions	San Ramon	IT Services	65.0
Mobifusion	Fremont	Media	63.0
Product Support Solutions	Dublin	Telecommunications	60.0
Netpace	San Ramon	IT Services	59.0
Kovarus	San Ramon	IT Services	55.0
Xantrion	Oakland	IT Services	47.0
Sutir	Newark	Human Resources	45.0
Suna Solutions	Walnut Creek	Business Products & Services	39.0
Lead5 Media	Newark	Advertising & Marketing	33.0
Alpi International	Oakland	Advertising & Marketing Advertising & Marketing	33.0
Fathom (Oakland, CA)	Oakland	Manufacturing	25.0
MPactWealth	Walnut Creek	Education	25.0
ClickSafety	Walnut Creek	Education	23.0
Resource Development Associates	Oakland	Business Products & Services	23.0
HRAnswerLink	Pleasanton	Human Resources	22.0
Reach Technology	Fremont	Computer Hardware	21.0
nsight Resource Group	Orinda	Advertising & Marketing	20.0
Bhava Communications	Emeryville	Advertising & Marketing Advertising & Marketing	17.0
Friune Infomatics	Fremont	IT Services	17.0
Media Vision USA	Oakland	Business Products & Services	16.0
	Danville		
Proforma Marketing Agency		Advertising & Marketing Business Products & Services	14.0
FRSTeam	Hayward		12.0
	Ooldor J		
US Perishables Back to the Roots	Oakland Oakland	Logistics & Transportation Consumer Products & Services	$12.0 \\ 11.0$

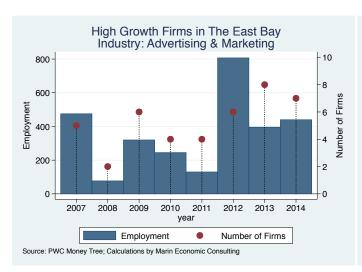
Source: Inc5000.com; Calculations by Marin Economic Consulting

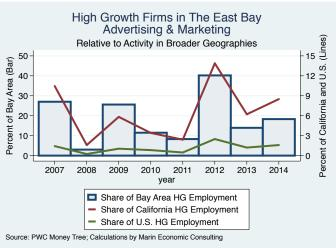
Table: Establishments - continued

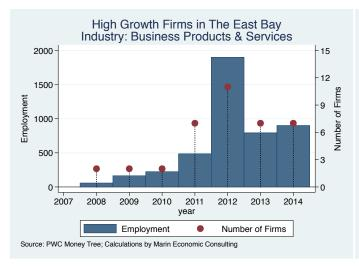
Company Name	City	Sector	Amount (Mil. \$)
Sundia	Orinda	Food & Beverage	8.0

Source: Inc5000.com; Calculations by Marin Economic Consulting

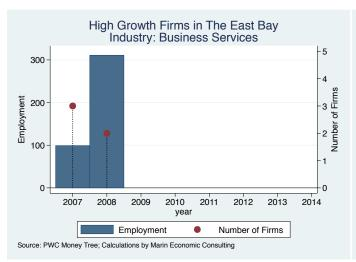
Historical High Growth Firm Patterns - by Industry

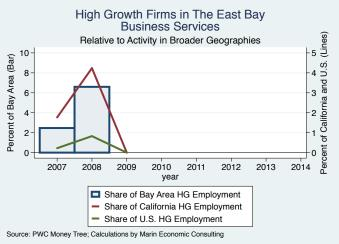


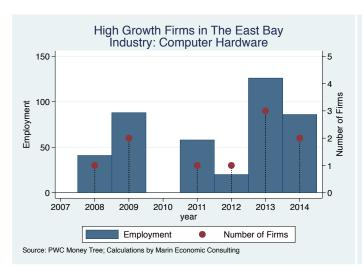


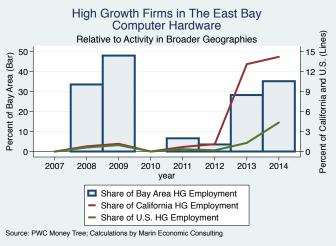


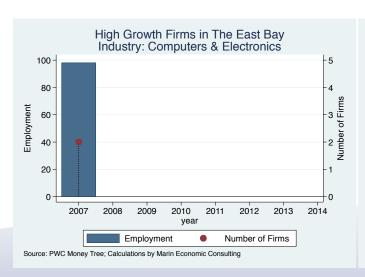


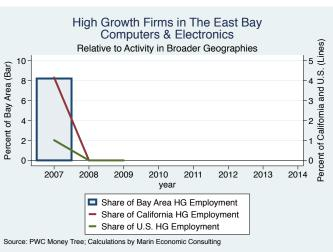


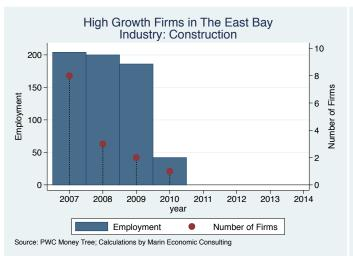


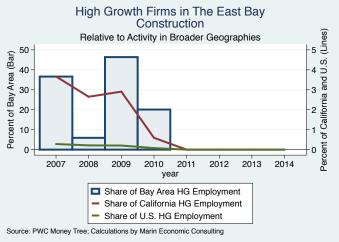


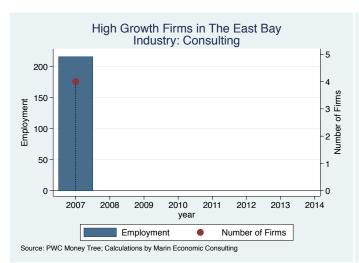


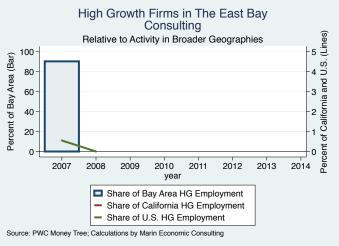


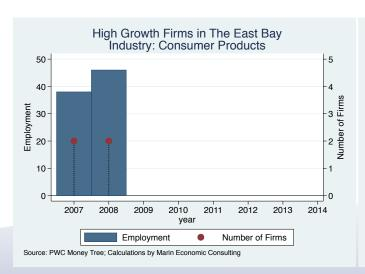


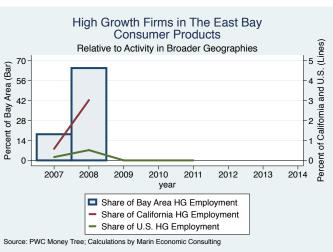


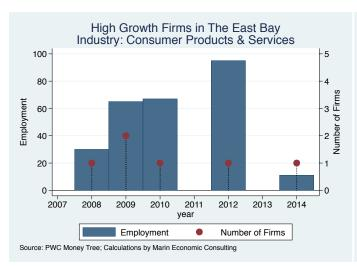


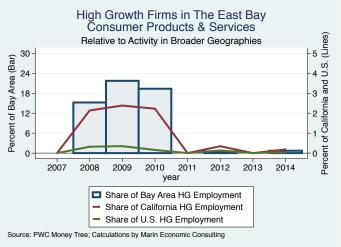


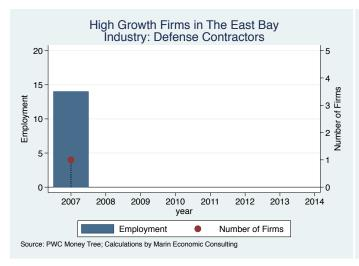


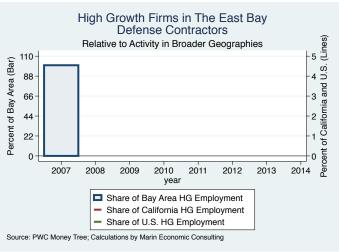


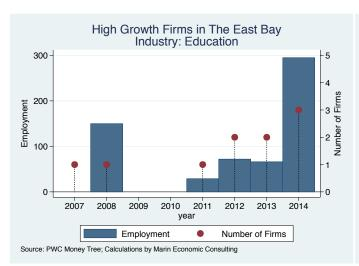


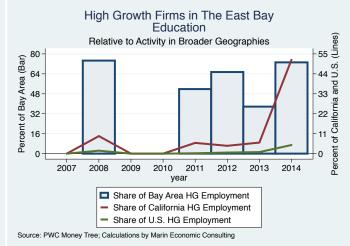


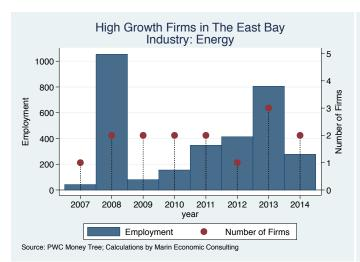


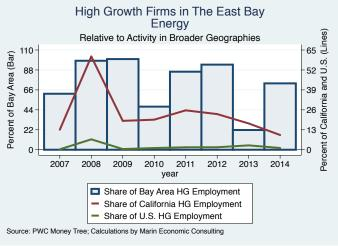


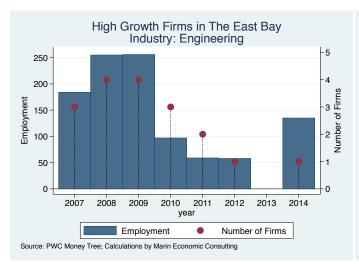


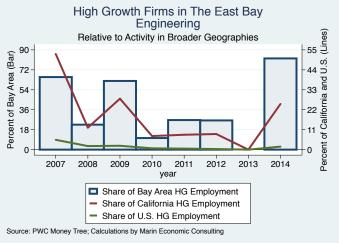


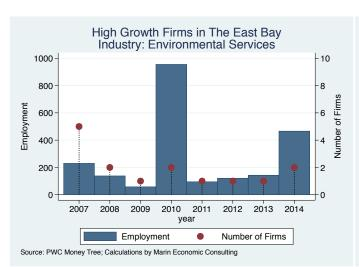


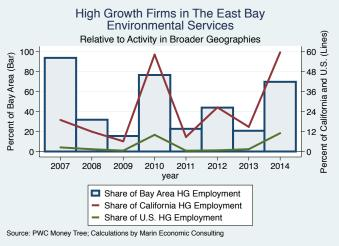


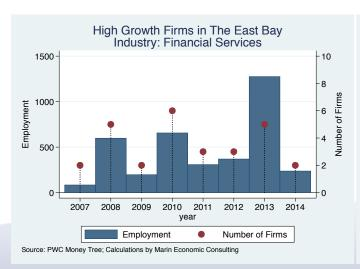


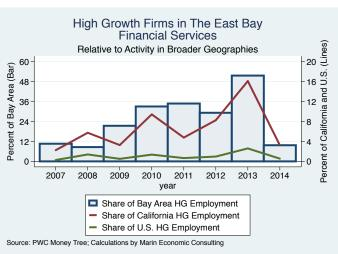


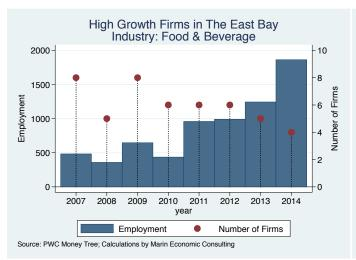


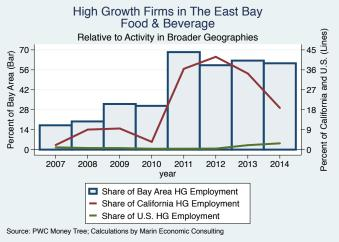


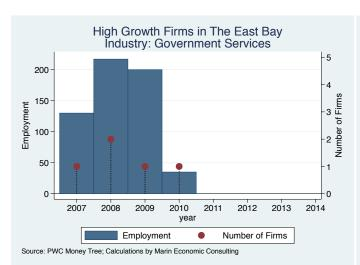




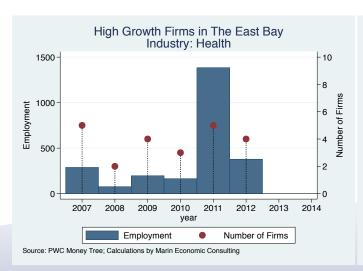


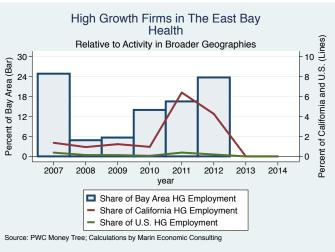


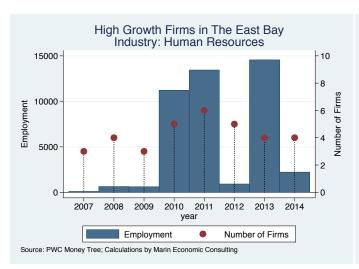


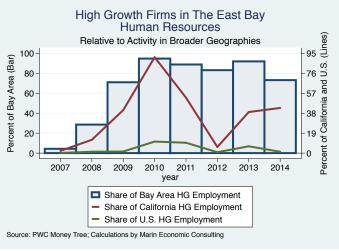


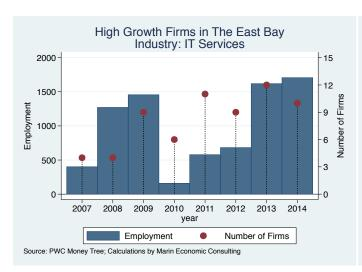


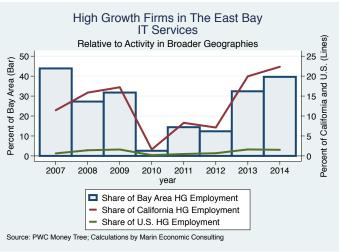


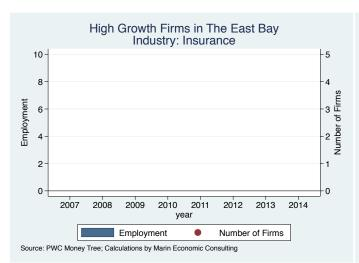




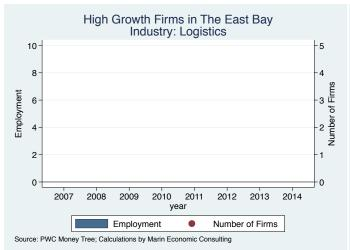




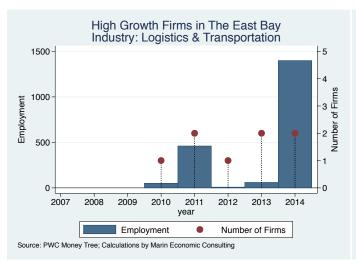


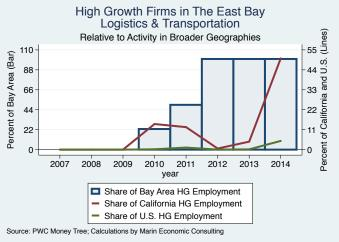


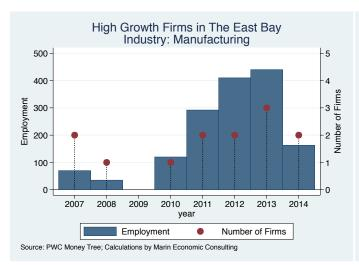


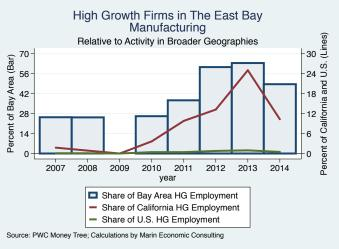


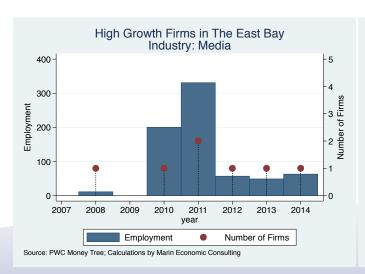




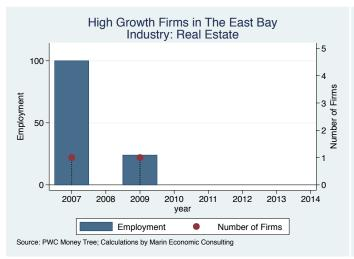




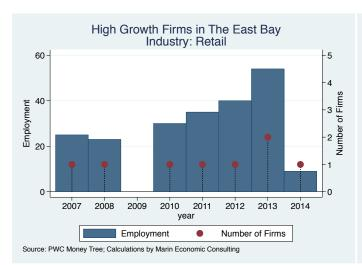


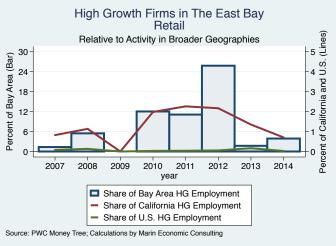


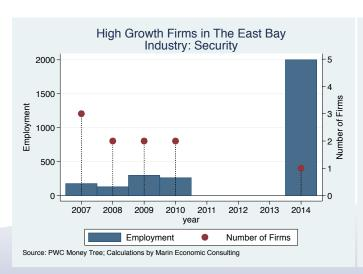


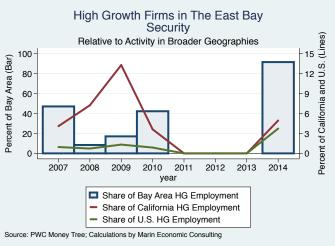


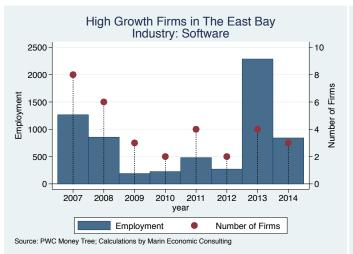




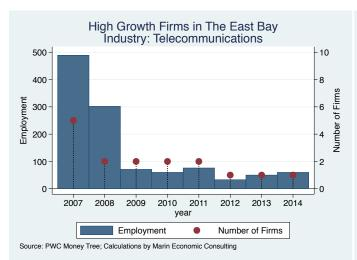


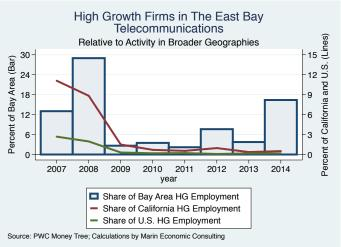


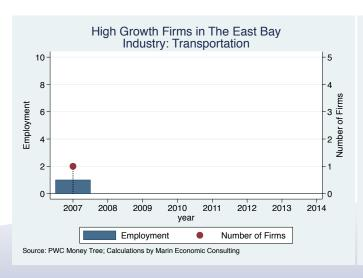


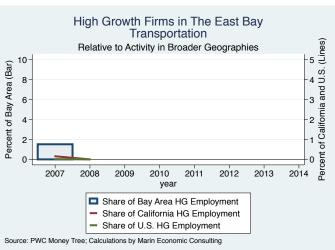


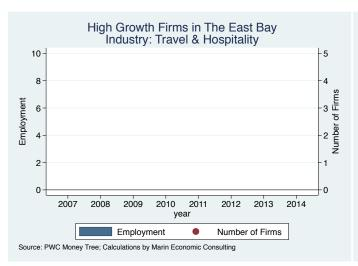














Historical High Growth Firm Rankings - by Industry



