

Employment Report for the City of Daly City

March, 2024

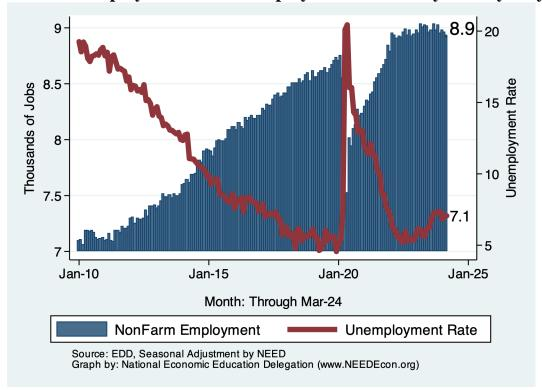
Employment

Monthly Summary for the City of Daly City

		Change From:		
Category	Current Value	Last Month	2 Months Ago	Last Year
Employment	8,924	-30	-53	-103
Labor Force	9,644	9	15	96
Number Unemployed	678	-4	21	97
Unemployment Rate	7.0	-0.0	0.2	0.9

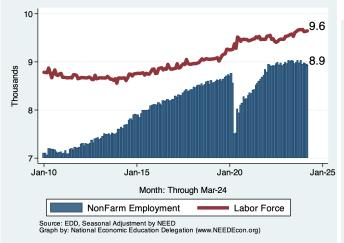
Source: EDD, Marin Economic Consulting

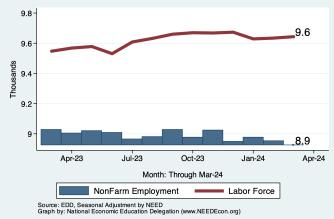
Historical Employment and Unemployment in the City of Daly City





Employment and Labor Force Changes





Comparison of Employment Growth with other Regions

